MCSD 2020 - 2021

TAX RATE PRESENTATION

AUGUST 17, 2020

Empower, Challenge, Grow!

The Mission of the Wappingers Central School District Confidence

is to Empower ALL of our Students with the Competences and to Realize their Community

to Challenge themselves,

The Mission of the Wappingers Central School District Confidence

is to Empower ALL of our Students with their Passions, and to Realize their Community

to Challenge themselves,

The Mission of the Wappingers Central School District

The Mission of the Wappingers Central Thallenge themselves, to Pursue their Passions, and to Realize their Community.

Potential while Growing as Responsible Members of their Community.

Relevant 3 Resourceful Responsible

Gaining a Better Understanding of School Tax Rates

- ➤ *Assessments* are the valuation of real property including exempt properties and whether such property is subject to valuation by each Town's assessor.
- ➤ *Equalization Rates* are the percentage of full values set by NYS at which the taxable real property for a municipality is assessed.
- ➤ The *Tax Levy* is the amount received in property taxes.

WE BELIEVE	
embracing diversity in ALL its forms	
enriches the human experience.	

2020-2021 School Tax Rates

- ➤ The "tax cap" applies to the tax levy not to tax rates by town or a taxpayer's bill
- ➤ The legislation caps the tax levy limit at 2.0% for 2020-2021
 - Exclusions for 2020-2021 Capital Levy only
- WCSD met the requirements for STAR refunds through government efficiency plans
- WCSD participated in the County Executive's Shared Services Panel
- Superintendent/Municipality meetings convened quarterly
- ➤ School Budget & Tax documents available on website



WE BELIEVE

WCSD 2020-2021 Taxpayer Approved Budget Remains within the Tax Cap \$245,041,769



BUDGET

		DODGET		
2019-2020 , Approved Tax Levy	\$169,171,293	2019-2020, Approved Budget	\$234,950,988	
2020-2021, Approved Tax Levy		2020-2021, Approved Budget	\$245,041,769	
Levy to Levy \$	\$6,156,943	Budget to Budget \$	\$10,090,781	
Levy to Levy %	3.64%	Budget to Budget %	4.29%	

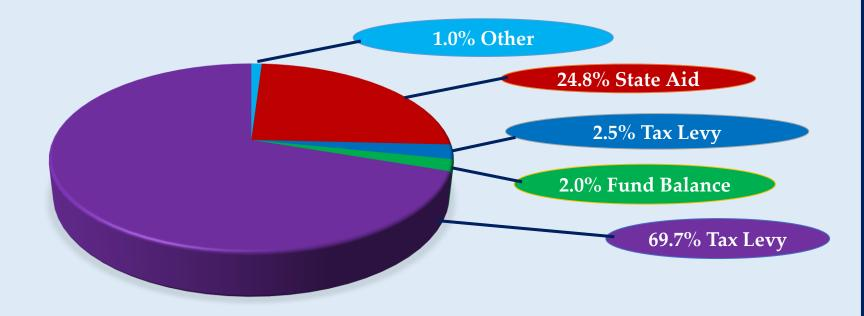
WE BELIEVE

that active and continuous learning is essential

for individuals and communities to flourish.

2020-2021 Revenue Breakdown of the Budget

\$245,041,769





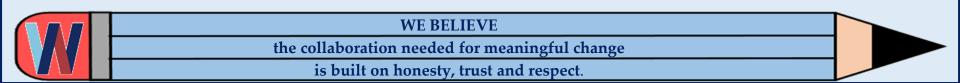
WE BELIEVE

everyone can realize their potential and when they do, both they and the community thrive.

How are school taxes calculated?

Assessments

- Each town assessor determines the valuation of real property including exempt properties and whether such property is subject to valuation
- ➤ Clergy and firefighter exemptions remain in existence in 2020-2021
- > Tax grievance day is in May for each town
- ➤ Final assessments received from each town in mid-August and broken down by Homestead & Non-Homestead



How are school taxes calculated?

Equalization Rates

- Percentage of full values at which the taxable real property for a municipality is assessed
- Used to create uniform assessments and rates among municipalities
 (ie: market value = selling price)
- Finalized by the Office of Real Property Tax Services in mid-August
- ➤ Minimal changes in Equalization Rates in both Dutchess and Putnam counties for 2020-2021

Town	2020-2021 Equalization Rate
East Fishkill	98.00%
Fishkill	99.00%
LaGrange	98.00%
Poughkeepsie	99.00%
Wappinger	99.00%
Kent	91.25%
Philipstown	44.65%



WE BELIEVE

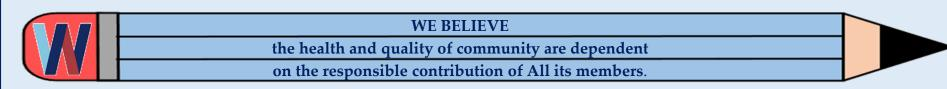
embracing diversity in ALL its forms

enriches the human experience.

How are school taxes calculated?

Tax Levy

- > Total amount of money to be raised by the school district after all other sources of revenue are identified
- ➤ The portion of the budget funded by property taxes
- > The tax cap legislation has changed the budget process with the tax levy at the forefront of the conversations and planning
- ➤ District decision to remain within the tax cap (simple majority) or to exceed the tax cap (super majority)



DUTCHESS COUNTY

2020-2021 Avg Homestead tax rate per \$1,000 \$ 17.06

> \$./3 increase from 2019-2020

2020-2021 Avg Non-Homestead tax rate per \$1,000 \$ 23.28

2019-2020 & 2020-2021 Tax Levy

\$6,156,943

2019-2020	2020-2021	
Approved Tax Levy	Approved Tax Levy	
\$169,171,293	\$175,328,236	
2019-2020 to 2020-2021	2019-2020 to 2020-2021	
\$ Increase	% Increase	

	Levy Amount
2018-2019	\$165,627,869
2019-2020	\$169,171,293
2020-2021	\$175,328,236

Levy to
Levy
increase
is within
the tax
cap!

3.64%



WE BELIEVE

that active and continuous learning is essential

for individuals and communities to flourish.

School Tax Rates 2020-2021

➤ Comparison of the taxable assessed values and tax rates over recent years reflect a *minimal* change for homestead taxpayers (Dutchess County & inclusive of clergy and firefighter exemption) and show **stability** and **small growth.**

Town	2018-2019 Total Taxable Assessed	2019-2020 Total Taxable Assessed	2020-2021 Total Taxable Assessed	2018-2019 to 2019-2020 % Difference	2019-2020 to 2020-2021 % Difference
East Fishkill	\$2,754,204,782	\$2,953,902,317	\$3,003,284,585	7.25%	1.67%
Fishkill	\$1,196,483,828	\$1,238,196,430	\$1,240,360,471	3.49%	.17%
LaGrange	\$99,429,990	\$101,125,207	\$101,287,967	1.70%	.16%
Poughkeepsie	\$836,040,533	\$916,372,552	\$920,515,055	9.61%	.45%
Wappinger	\$1,895,748,349	\$1,967,645,556	\$1,996,539,311	3.79%	1.47%

	_
WE BELIEVE	
the collaboration needed for meaningful change	
is built on honesty, trust and respect.	

In working together as an Entire Learning Community WCSD has...

- Fiscally responsible balanced budgets consistently prepared and approved by the local community
- > Solid property values by the Towns & Villages
- Consistent NYS Equalization Rates
- Minimal increases in tax levys

Result in....

Stability in tax rates from year-to-year and

the sustainability and enhancement of student programs and District infrastructure



WE BELIEVE

everyone can realize their potential and when they do,

both they and the community thrive.

Historical Data on WCSD School Taxes

Past School Tax Rate presentations can be viewed at:

2019-2020 Tax Rates

2018-2019 Tax Rates

2017-2018 Tax Rates

2016-2017 Tax Rates

2015-2016 Tax Rates



WE BELIEVE

embracing diversity in ALL its forms

enriches the human experience.